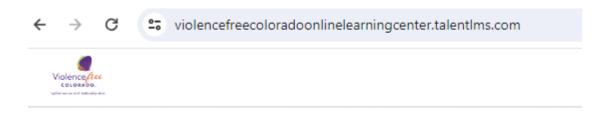
Thank you for your interest in Violence Free Colorado's training for CFI/PREs.

Follow the instructions below to access the Online Learning Center (OLC) and make payment for access to the training.

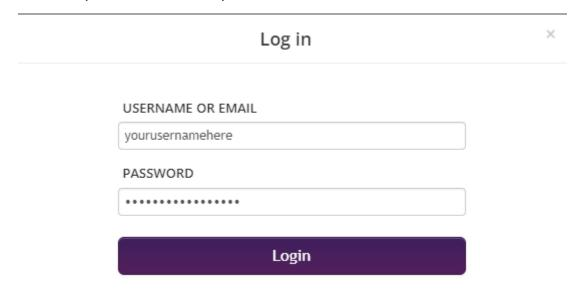
- 1. Open an Internet browser such as Google Chrome, Microsoft Edge, or Safari.
- 2. Navigate to: https://violencefreecoloradoonlinelearningcenter.talentlms.com/



3. Click Login in the upper right corner of the screen if you already have an account.

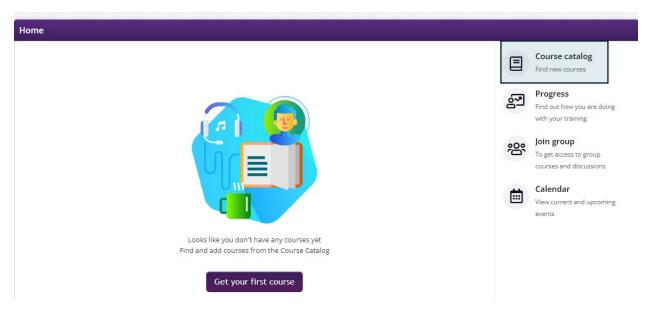


4. Enter your username and password.

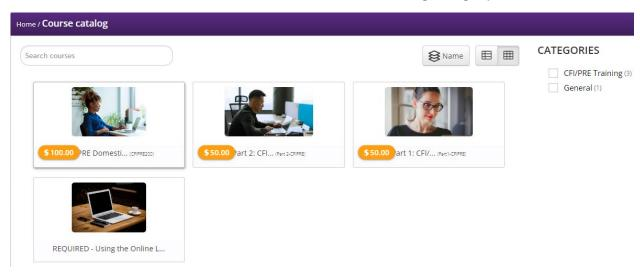


Forgot your password?

5. Select the Course Catalog from the menu on the right side of the screen.



6. You have three courses available in the CFI/PRE Training category.



7. Select the course you want to enroll in by clicking on the button with the image and course title.

CFI/PRE Training Program (\$100) includes six courses and provides ten training hours.



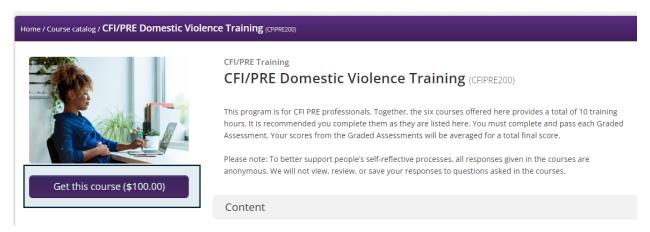
CFI/PRE Part 1 (\$50) includes three courses and provides five training hours. The courses are Introduction to Domestic Violence, Understanding Abusers, and Trauma-Informed, Survivor-Centered Advocacy Part 1.



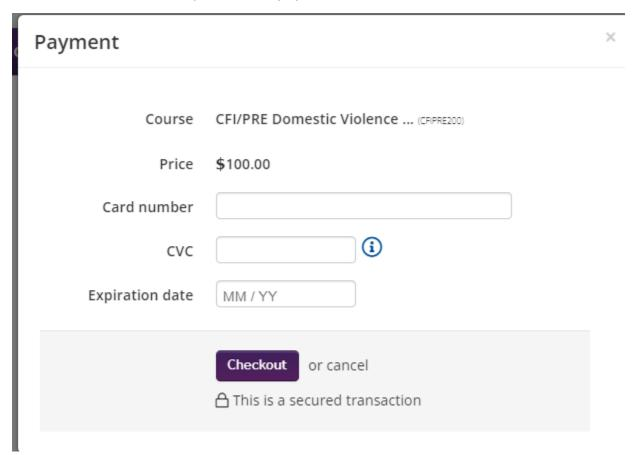
CFI/PRE Part 2 (\$50) includes three courses and provides five training hours. The courses are Intersections of Domestic Violence and Sexual Assault, Introduction to Cultural Competency, and Trauma-Informed, Survivor-Centered Advocacy Part 2.



8. Click the button "Get this course" to begin the payment process.



9. Enter your credit card information and click the "Checkout" button. Follow the directions to make your secure payment.



When you return to the Online Learning Center, you should see the course is available. If not, refresh the page or log out of the OLC and log in again.

If you have issues accessing a course after you make a payment, contact Tracy Griffith at tgriffith@andrasteconsulting.net.